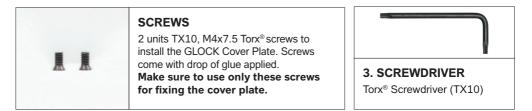




*Optic not included

Parts



A WARNING!

Only fire the GLOCK MOS Pistol Models with the GLOCK Cover Plate mounted or an Optical Sight installed.

NOTICE!

The GLOCK 43X and 48 models with a MOS configuration have slide cuts designed for specific micro-optics and do not include adapter plates. Please consult the manufacturer of your optic of choice for compatibility.

NOTICE!

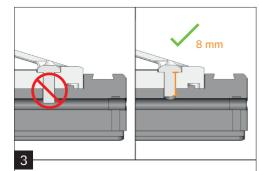
GLOCK recommends a periodic check of coverplate or optic screws to ensure tightness.

GLOCK MOS (Modular Optic System) Slimline Pistol Models



steps as indicated in the GLOCK Instructions for use. Place the slide of your pistol on a flat surface making sure that the recoil spring guide ring overlaps the surface.






To mount the MOS sight on your slide, make sure to use a M4x8 mm flat-headed screw. Warning:

If the thread length of the screw exceeds 8 mm, it may cause damage to the weapon and/or may cause malfunction.

WARNING: Cancer and Reproductive Harm – www.P65Warnings.ca.gov



Only shoot your GLOCK MOS Pistol with correctly installed GLOCK Cover Plate or optical system.